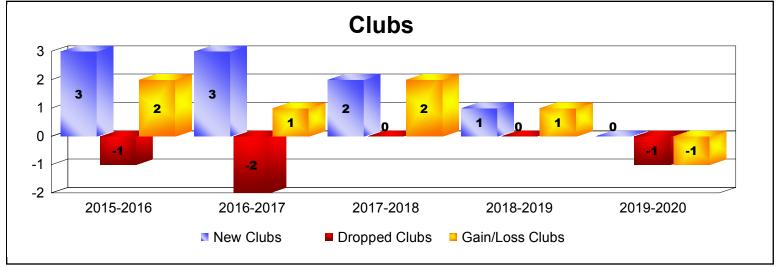
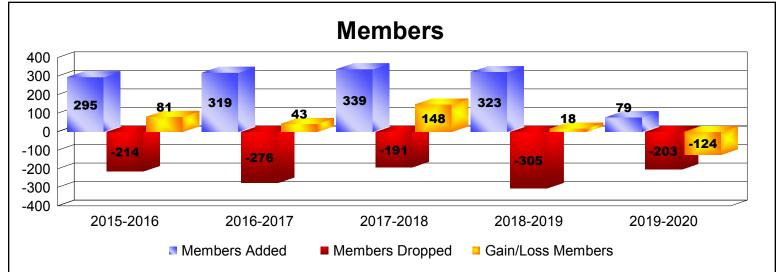
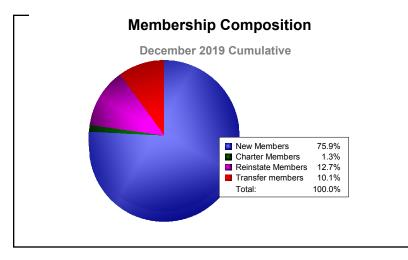
District LB 4

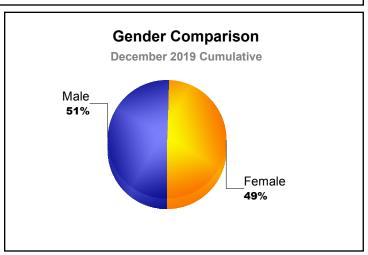
As of December 2019 Cumulative

Year	New Clubs	Dropped Clubs	Gain/ Loss Clubs	New Members	Charter Members	Reinstate Members	Transfer Members	Total Member Added	Total Members Dropped	Gain/ Loss Members
2015-2016	3	-1	2	201	76	9	9	295	-214	81
2016-2017	3	-2	1	222	79	9	9	319	-276	43
2017-2018	2	0	2	264	54	15	6	339	-191	148
2018-2019	1	0	1	264	37	10	12	323	-305	18
2019-2020	0	-1	-1	60	1	10	8	79	-203	-124
Average	2	-1	1	202	49	11	9	271	-238	33









MBR0065 Page 1 of 1 1/6/2020 4:32:06AM